

WHAT SETS YOU APART?

Is it your drive? Your spirit? Your choices? Start with your car.

Wherever the journey takes you, the Baleno lets you arrive in premium style, with bold, innovative design, unmatched comfort, and leading vehicle technology and fuel-efficiency for a world-class driving experience.



Others will **FOLLOW**







STYLE THAT INSPIRES

On-trend urban style and expert craftsmanship deliver a striking and bold hatchback. The coupé-inspired shape, elaborate front grille, chrome accents, and 3-point styled LED headlights and rear lamps create a vehicle that's as attractive as it is advanced.





JUST GET IN AND GO

WITH KEYLESS
ENTRY AND
PUSH-START
TECHNOLOGY (GLX)

LIGHT IT UP

WITH LED
PROJECTOR
HEADLIGHTS & LED
DAYTIME RUNNING
LIGHTS (GLX)



PREMIUM FEEL PREMIUM APPEAL

Others will FOLLOW



RAISES THE BAR





- Track your traveling fuel-efficiency and average fuel-efficiency.
- See the Baleno's power and torque in real time.
- Monitor your current and past average speed.
- Track your driving time, distance from engine-on to engine-off, and distance to refuelling.









HEAD UP DISPLAY (GLX)

The combiner-type Head Up display helps you to reduce your eye movements and keep your focus on the road by projecting a selection of critical information like speed and instant fuel-economy.

SEE IT ALL IN STYLE

360° VIEW CAMERA (GLX)

The Baleno GLX is equipped with four cameras – at the front, rear, and on each side – linked to the Display Audio console, giving you a 360-degree view of your surroundings when starting off or parking.

3D OPENING VIEW

Check your surroundings before you leave for safety.

TOP VIEW

A bird's eye view for safer, more confident parking.







PREMIUM AUDIO TECHNOLOGY AND CONTROL

NEW GENERATION DISPLAY AUDIO

This new generation display features a 9-inch (GLX) or 7-inch (GL) HD touchscreen with Bluetooth® audio playback, smartphone connectivity, voice recognition, multi-media display, and real-time vehicle status information.





APPLE CARPLAY

Make phone calls, access your music, send and receive messages, and get directions all by voice command or a tap on the audio display.

ANDROID AUTO

Get Google Maps™, Google™ Search and other Google services at your fingertips with no distractions.

MIRRORLINK™

Allow apps on your smartphone appear on the touchscreen display to simply access your smartphone's features.

CLIMATE

The Baleno is equipped with Automatic Climate Control for constant comfort.

CRUISE

The cruise control system is tuned for effortless and efficient performance and optimum comfort on longer trips.

COMFORT

The Baleno's cabin is a clean design which affords you great space and storage, and the seating design is dedicated to driver and passenger comfort. It's so comfortable, you may never want to leave your car.







SUPREME SPACE

This coupé-inspired hatchback has a deceptively large luggage capacity, at 314l*, and with a removable luggage shelf and easy-access storage compartments, gives you flexibility to pack what you need.

*Measured according to the German Association of the Automotive Industry (VDA) method





Glove box



Rear door pocket

UNPARALLELED PERFORMANCE

The all-new Baleno is equipped with sensational highperformance technology in a fuel-efficient package, so you can feel the power without feeling the burn. If you're looking for an advanced and affordable car that gives you that feeling, the Baleno is for you.





NEW 1.5 *ENGINE*

Power meets fuel efficiency. This compact petrol engine produces impressive torque, with smooth performance and minimal noise for a spirited, comfortable drive.



NOISE VIBRATION HARSHNESS (NVH)

Numerous noise-suppression measures have been put in place to ensure a quiet, comfortable drive.



4-speed automatic





AERODYNAMICS

The coupé-styled shape of the Baleno has been engineered piece-by-piece to promote fuel-efficiency and guietness.

TRANSMISSION

The Baleno is available with 4-speed automatic or 5-speed manual transmission, both optimised for an impressive balance of performance and fuel efficiency. The automatic's straight-type shift pattern gives simple and effortless operation, while the manual transmission is light, smooth, and precise thanks to the convergent locating system.

SUSPENSION

Highly tuned suspension ensures that the Baleno corners with stability and handles responsively for a smooth and solid drive.



SAFETY THAT SETS THE STANDARD

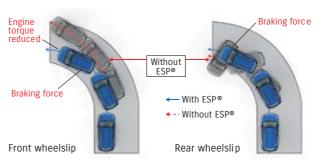
The New Generation Baleno offers advanced safety features which protect that both you and pedestrians, wherever you are. This leading safety technology comes standard on all models.



AIRBAGS

The Baleno is equipped with front airbags (GL and GLX), with additional curtain airbags and side airbags on the GLX model to protect the driver and passenger in case of a collision.





ESP®*

The Electronic Stability Program detects wheel slippage through wet or slippery conditions or sudden sharp turns, and automatically adjusts torque and brakes to help the driver to maintain directional control.

*ESP is a registered trademark of Daimler AG



REAR PARKING SENSORS

Ultra-sonic sensors in the bumper detect obstacles and issue audio-visual warnings to the driver.

HILL HOLD CONTROL

During standing starts on slopes or hills, Hill Hold Control prevents the vehicle from rolling backward when the driver releases the brake.

With hill-hold control Without hill-hold control

PEDESTRIAN INJURY MITIGATING BODY

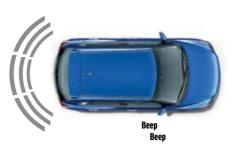
The Baleno's bonnet, fenders, front windscreen wiper area, and other key areas are engineered to absorb impacts, reduce leg, and head injuries to pedestrians in the event of an impact.



- 1. Impact absorbing wipers
- 2. Impact absorbing cowl top garnish
- 3. Impact absorbing bonnet hinges
- . Impact absorbing fenders
- Impact absorbing bonnet
- Impact absorbing front bumper



The anti-lock braking system prevents wheels from locking in an emergency braking situation, allowing you to continue to steer the car.





Accessories

Customise your new generation Baleno to show your bold personality.

EXCEPTIONAL EXTERIORS

1 | Alloy Wheel, 15" Machined

Part No. 4321055TB0-0CE

Polished

Part No. 43210M55TA0-QC8

Center Cap St (Part No. 43252M67L00-DB7) Center Cap St (Part No. 990J0M999W0-200) Center Cap S 43252M67L00-DB7 Tyre Valve Cap 990J0M999W0-200

- 2 | Mud Flap (Rigid) Part No. 72201M55T00-000
- 3 | Door Visor (Basic)
 Part No. 990J0M55TQ0-010
 Premium Stainless Steel Insert
 Part No. 990J0M55TQ0-020
- Front skid plate
 Part No. 990J0M55T07-010
 Gray + Black

Part No. 990J0M55T07-020

Beige + Black



5 | Rear Skid Plate

6 |

■ Beige + Black

■ Gray + Black

ORVM Garnish Chrome

Painted

7 | Fog lamp garnish

8 | Body Side Moulding

Chrome

Grey

Part No. 990J0M55T07-060

Part No. 990J0M55T07-050

Part No. 990J0M55T13-080

Part No. 990J0M55T13-090

Part No. 990J0M55T13-030

Part No. 990J0M55T13-040

■ Black Insert Garnish Finish

Part No. 990J0M55T01-010

☐ Grey Insert Black Finish
Part No. 990J0M55T02-010
☐ Black Insert Grey Finish
Part No. 990J0M55T03-010
☐ Beige Insert Black Finish
Part No. 990J0M55T04-010



LUXURIOUS INTERIORS

Add to your comfort and selfexpression for a satisfying drive. 1 | Door Sill Guard
Without Illumination
On Metal Sill Painted Type
Part No. 990J0M55TM8-010
Without Illumination
On Metal Sill Painted Type
Part No. 990J0M55TM8-020

2 | Interior styling kit
Design 1

Part No. 990J0M55TPJ-020

Design 2

Part No. 990J0M55TPJ-050



4 | Inside Mat
Deluxe carpet Mat color 1
Part No. 75901M55T10-000
Rubber Floor Mat
Part No. 75901M55TD0-000

5 | Trunk Mat Part No. 990J0M68PA3-020

Please refer to **www.suzukiauto.co.za** for full range of available accessories. Kindly contact your nearest dealer for further enquiries.

MAJOR SPECIFICATIONS

| Number of doors | 5 doors |
|-----------------|--------------|
| Engine | Petrol, 1.5ℓ |

DIMENSIONS

| Overall length (mm) | | 3 990 | |
|-------------------------------|--------------------|--------------------------------------|--|
| Overall width (mm) | Overall width (mm) | | |
| Overall height (mm) | | 1 500 | |
| Wheelbase (mm) | | 2 520 | |
| Tread Front (mm) | | 1 515 (185/65R15), 1 505 (195/55R16) | |
| Rear (mm) | | 1 520 (185/65R15), 1 510 (195/55R16) | |
| Minimum turning radius (m) | | 5,1 | |
| Minimum ground clearance (mm) | | 150 | |

CAPACITIES

| Seating capacity | | 5 |
|--------------------|--|-------|
| Fuel tank capacity | | 37 |
| Luggage capacity | Max volume (litres) | 1 057 |
| | Rear seatback folded (VDA method) - with T135/70R15 spare tyre | 646 |
| | Rear seatback raised (VDA method) | 314 |

ENGINE

| Туре | K15B |
|---------------------------|----------------------|
| Number of cylinders | 4 |
| Number of valves | 16 |
| Piston displacement (cm³) | 1 462 |
| Bore x stroke (mm) | 74.0 x 85.0 |
| Compression ratio | 10.5 |
| Maximum output (kW) | 77/6 000 |
| Maximum torque (Nm) | 138/4 400 |
| Fuel distribution | Multipoint injection |

TRANSMISSION

| Туре | | 5MT | 4AT |
|------------------|-----------------|-------|-------|
| Gear ratio | 1 st | 3 545 | 2 875 |
| | 2 nd | 1 905 | 1 568 |
| | 3 rd | 1 233 | 1 000 |
| | 4 th | 0.886 | 0.697 |
| | 5 th | 0.690 | |
| | Reverse | 3.250 | 2.300 |
| Final gear ratio | | 4.353 | 4.145 |

CHASSIS

| Steering | | Rack and Pinion |
|------------|-------|----------------------------|
| Brakes | Front | Ventilated disc |
| | Rear | Drum, leading and trailing |
| Suspension | Front | MacPherson strut |
| | Rear | Torsion beam |
| Tyres | | 185/65R15, 195/55R16 |

WEIGHTS

| Kerb weight (min. / with full option) (kg) | 955/980 | 965/985 |
|--|---------|---------|
| Gross vehicle weight (kg) | 1 430 | |

PERFORMANCE

| Maximum speed | 175 | 160 |
|---------------|------|------|
| 0-100 km/h | 11.2 | 11.2 |

MAJOR EQUIPMENT

| Transmission | 5MT/4AT | 5MT/4AT |
|--------------|---------|---------|
| Grade | GL | GLX |

CHASSIS

| Tyres and wheels | 185/65R15 + steel wheels with full wheel cover | * | - |
|----------------------|--|---|----|
| | 195/55R16 + alloy wheels (Polished) | | \$ |
| Spare tyre and wheel | T135/70R15 + steel wheel | | |
| | (for temporary use only) | • | • |

EXTERIOR

| Front grille | Black with chrome accent | * | * |
|--------------------------------|--------------------------|----|---|
| | Body coloured | * | |
| | Chrome | | * |
| Black-coloured A, B, C pillars | | \$ | * |
| Door beltline garnish | | | * |
| Tailgate opener | Electromagnetic | * | * |

VISIBILITY

| Headlamps | Halogen projector | \$ | - |
|---------------------------|--|----|---|
| | LED projector head lights with | | * |
| | Daytime Running Lights | | · |
| | Follow me home system | - | * |
| Headlamp levelling device | Manual | * | * |
| Automatic lamps | | - | * |
| Fog lamps | Front | \$ | * |
| Rear combination lamps | | \$ | * |
| Green-tinted windows | Front door | \$ | * |
| | Rear door | \$ | - |
| Privacy glass | Rear door windows + rear quarter windows | | |
| | + tailgate window | _ | · |
| Wipers | Front: 2 speeds (low, high) | | |
| | + intermittent + washer | • | • |
| | Rear: 1 speed + washer | \$ | * |

VISIBILITY (CONTINUED)

| Rear window demister | | \$ | * |
|---------------------------|--------------------------------|----|---|
| Outside door mirrors | Body coloured | \$ | * |
| | Electrically adjustable | \$ | * |
| | Electrically folding | \$ | * |
| | With built-in turn signal lamp | \$ | * |
| Day/night rearview mirror | Manual dimming | \$ | |
| | Automatic dimming | - | * |

STEERING AND INSTRUMENT PANEL

| 3-spoke steering wheel | Leather covered | * | * |
|-------------------------------|--------------------------------------|---|----|
| | Tilt-adjustable steering wheel | * | * |
| | Telescopic-adjustable steering wheel | - | * |
| | With audio controls | * | * |
| | With cruise control | * | * |
| | With hands-free phone control | * | * |
| Power steering | | * | * |
| Tachometer | | * | * |
| Information display | Segment display | * | |
| | 4.2-inch colour LCD display | | * |
| | Digital clock | * | * |
| | Outside temperature gauge | * | * |
| | Fuel consumption gauge | | |
| | (instantaneous/ average) | | Ť |
| Light-off reminder | Alarm | * | \$ |
| Key reminder | Alarm | * | |
| Door ajar reminder | Lamp | * | * |
| Driver's seatbelt reminder | Lamp & alarm | * | * |
| Passenger's seatbelt reminder | Lamp & alarm | * | * |
| Rear seatbelt reminder | Lamp & alarm | * | * |
| Low fuel warning | Lamp | * | * |
| Side louvre bezels | Carbon design | * | |
| | Piano black | | * |

DRIVING AMENITIES

| Electric windows | Front | * | * |
|---------------------------|--------------------------------------|----|---|
| | Rear | \$ | * |
| Central door locking | Switch on driver's side | \$ | * |
| Remote-control door locks | With hazard lamp answerback function | \$ | * |
| Keyless push start system | | - | * |
| Air conditioner | Automatic | \$ | * |
| Heater | | \$ | * |
| Rear A/C ventilation | | \$ | * |
| Pollen filter | | \$ | * |
| Audio | Antenna (mounted at rear of roof) | * | * |
| | Speaker x4 | * | * |
| | Tweeter x2 | | * |
| | 7inch Display Audio + Bluetooth®* | | |
| | + Rear-view camera | * | |
| | 9inch Display Audio + Bluetooth®* | | |
| | + 360° view camera | | * |
| Cruise control | | \$ | * |

INTERIOR

| Cabin lights | Front map light | * | * |
|--------------|-----------------------------------|---|---|
| | Central cabin light (3-position) | * | * |
| | Glove box light | | * |
| | Footwell light (both front seats) | | * |
| | Courtesy Lamp | | * |
| Sun visors | Driver's side | * | * |
| | - with ticket holder | | * |
| | - with vanity mirror | | * |
| | - with illumination function | | * |
| | Passenger's side | * | * |
| | - with ticket holder | | * |
| | - with vanity mirror | * | * |
| | - with illumination function | | * |

INTERIOR (CONTINUED)

| Assist grips | Passenger's side | * | * |
|---------------------------------|--------------------|---|----------------|
| | Rear x2 | * | * |
| Cup holders | Front x2 | * | * |
| Bottle holders | Front x2 | * | * |
| | Rear x2 | * | * |
| Centre console box with armrest | | * | * |
| Head-up display | | | * |
| Shift knob | with chrome accent | * | \$ (MT) |
| | with satin plating | | \$ (AT) |
| USB port | Front | * | * |
| 12V accessory socket | Front | * | * |
| USB charger | Rear x2 | * | * |
| Foot rest | Driver's side | * | * |
| Remote fuel lid opener | | * | * |
| Front and rear door trim | Fabric | * | |
| | Synthetic leather | | * |
| Inside door handles | Black | * | - |
| | Chrome | | * |
| Storage pockets | Front doors | * | * |

SEATS

| Front seats | Seat height adjuster (driver's side) | | * |
|--------------------------|--------------------------------------|---|----|
| | Head restraints (separate type) | * | \$ |
| | Seatback pocket (passenger's side) | * | * |
| Rear seats | 60:40-split single-fold | * | * |
| | Head restraint x3 (separate type) | * | * |
| Seat upholstery material | Fabric | * | * |

LUGGAGE AREA

| Luggage area cover | * | * |
|--------------------|---|---|
| Luggage area light | | * |

SAFETY, SECURITY AND ENVIRONMENTAL COMPATIBILITY (CONTINUED)

| SRS front dual airbags | | * | \$ |
|----------------------------------|-----------------------------------|----|----|
| SRS side airbags | Front | | \$ |
| SRS curtain airbags | | | \$ |
| Seatbelts | Front: 3-point ELR seatbelts with | \$ | \$ |
| | pretensioners and force limiters | | |
| | Rear: 3-point ELR seatbelts x3 | * | * |
| ISOFIX child seat anchors | x2 | * | * |
| ISOFIX top tether anchorage | x2 | * | \$ |
| Childproof rear door locks | | * | \$ |
| Side impact door beams | | * | \$ |
| ABS with EBD function | | * | \$ |
| ESP®** | | \$ | \$ |
| Hill hold control | | * | * |
| Brake assist function | | * | \$ |
| Parking sensors | Rear | * | * |
| Rear brake system | Drum | \$ | * |
| LED-DRL (Daytime Running Lights) | | | \$ |
| High mount stop lamp | | * | * |
| Immobilizer | | * | \$ |
| Security alarm | | * | * |
| Pedal release system | | * | * |

♦ : Standard - : Not available

ESP is designed to help keep the new BALENO under control. However, its effectiveness depends on driving conditions and the state of the road surface. If the tyres exceed their grip limit and the wheels start to spin or skid, it may not be fully effective.

A PERFECT PALETTE

THE BALENO IS AVAILABLE IN SIX COLOURS WHICH ENHANCE ITS CLEAN LINES AND EXCEPTIONAL DESIGN.



ARCTIC WHITE PEARL



SPLENDID SILVER
PEARL METALLIC



GRANDEUR GREY PEARL METALLIC



OPULENT RED PEARL
METALLIC



CELESTIAL BLUE PEARL METALLIC



LUXE BEIGE PEARL METALLIC



MIDNIGHT BLACK PEARL

^{*}Bluetooth is a registered trademark of Bluetooth SIG, inc.

^{**}ESP is a registered trademark of Daimler AG.



SUZUKI COMPLETE

Suzuki understands that purchasing a new vehicle is a substantial investment.

Our unwavering commitment to customer satisfaction is represented in our 'Suzuki Complete' package, which includes every aspect of after-sales support, with warranty, service plan, and roadside assistance standard.

Warranty

All Suzuki models are covered by a promotional comprehensive manufacturer's warranty against any defects for a period of 5-year/200 000km. This is supported by a six-year body corrosion warranty subject to terms and conditions. The comprehensive manufacturer's warranty is strictly reserved to new passenger cars purchased at Suzuki dealerships nationwide.

Service Plan

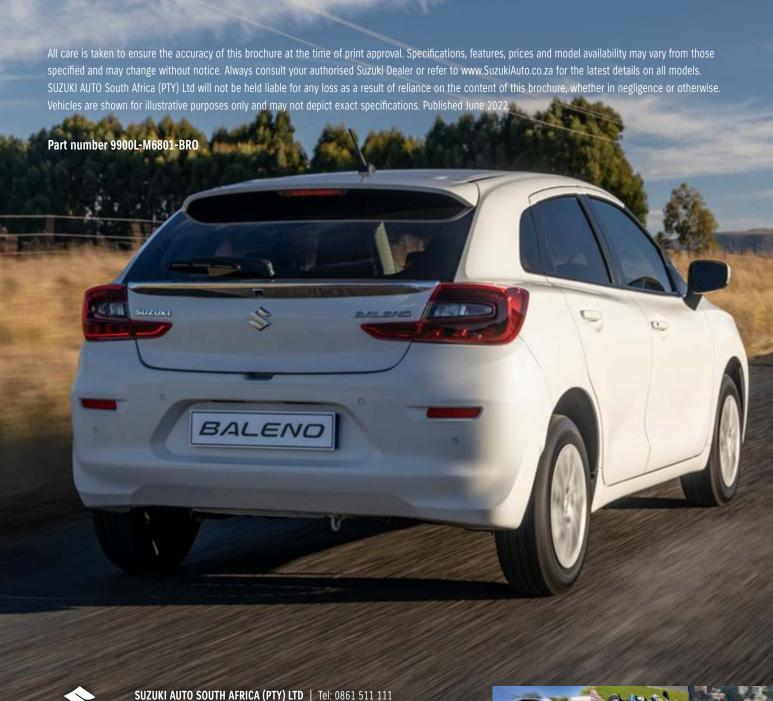
The Suzuki Baleno benefits from a 4-year/60 000km service plan. This plan includes the replacement of oil, the oil filter, fuel filter, brake fluid, air filter and accessory belts, but excludes tyres, brakes and other wear-and-tear items.

Service Intervals

15 000km or one year, whichever comes first.

Roadside Assistance

Every new Baleno comes with a roadside assistance plan. Some of the benefits offered by this comprehensive package include: battery and locksmith call-out services, mechanical and electrical, breakdown towing (accident towing is optional), emergency medical rescue, vehicle repatriation and a stand-by-you roadside security armed-response service.





SUZUKI AUTO SOUTH AFRICA (PTY) LTD | Tel: 0861 511 111

No.52 Saturn Crescent, Linbro Business Park, Frankenwald, Marlboro, Sandton

www.SuzukiAuto.co.za

