

MAZDA3 SEDAN



NEXT-GENERATION MAZDA3, DRIVING IS BELIEVING



The Next-Generation Mazda3 represents the beginning of a new era for Mazda. A car that takes every element of design, performance and technology beyond anything that's come before. It's a drive you need to feel to believe.

CREATED TO MAKE A MOMENT LAST

The Mazda3 Sedan is a car designed to catch the eye and heart through the aura of its elegance and refinement. The evolution of Mazda's KODO – Soul of Motion design philosophy see light and shadow shift beautifully across the body. This, combined with the low roofline and wide stance delivers a powerful presence.










BEAUTY BY SUBTRACTION



Every element of the Next-Generation Mazda3 Sedan has been created with the intention to further strengthen the connection between car and driver. A less is more approach has been followed to develop a cabin that's as beautiful as it is functional.





NEW LEVEL OF INTERIOR CRAFTSMANSHIP

Quality is abundant from top to bottom. Beautifully crafted detailing covers key components like the dashboard, centre console and door panelling. While the driver's comfort is elevated with the 10-way power adjustable seat for a grand drive.



INSTINCTIVE TECHNOLOGY

Every piece of driving technology has been honed to provide an unparalleled sense of control and enjoyment. The Head-Up Display has been carefully designed to present only the most relevant information in the simplest fashion. The meter cluster now features a vibrant 7-inch TFT screen. While on the steering wheel, switches are streamlined and better integrated for superior functionality and beauty.





CONNECTED IN EVERY WAY


Enjoy the latest in connectivity with an all-new Mazda Connect system displayed in stunning clarity on the 8.8-inch widescreen display. With Apple CarPlay™ and Android Auto™ as standard, you can access your compatible smartphone's contacts, social media, music and more at the touch of a button.



ENGINEERED TO EXHILARATE

The strict adherence to the philosophy of 'Jinba-Ittai' with the sense of a car and driver as one, has created a driving experience that's truly Next-Generation. The newly developed G-Vectoring Control Plus (GVC Plus) offers unprecedented levels of confidence-inspiring controllability, while Skyactiv-G petrol engines deliver exhilarating performance.

THE EVOLUTION OF SAFETY







True peace of mind is at the forefront of the Next-Generation Mazda3. A higher concentration of ultra-high tensile steel reinforces the chassis, while a newly developed knee airbag for the driver's seat is not only a first for Mazda, but comes as standard equipment. Paired with the latest in safety technology, like Dynamic Stability Control (DSC), every grade of the Next-Generation Mazda3 takes safety to another level.





AN INTUITIVE EXPERIENCE

The Next-Generation Mazda3 consists of intuitive features that transform your drive into a truly effortless one. The headlamp levelling system, which also compliments the vehicle's safety features, adjusts your car load to its height to avoid blinding oncoming traffic, especially in low-lit conditions as well as around curves and over hills.

While Mazda never compromises on style, you can enjoy the sunroof feature with power slide and tilt glass through the city and country roads. Even when stationary, the power fold mirrors will leave an unmissably elegant sight of the Next-Generation Mazda3.

The power fold mirrors are standard from the Dynamic grade. Headlamp levelling is standard on all grades, while the sunroof is an extra detail with exception of the Mazda3 Astina.



MAZDA3 ACTIVE FEATURES – STANDARD ACROSS EVERY GRADE

- » Headlamps auto on/off
- » LED headlamps
- » Headlamp levelling
- » Front rain-sensing wipers
- » Anti-lock Braking System (ABS)
- Dynamic Stability Control (DSC)
- Electronic Brake-force Distribution
- Emergency Brake Assist (EBA)
 Airbags SRS: Driver, Passenger,
- » Airbags SRS: Driver, Passe Knee, Side & Curtain
- » Smart keyless push-button engine start
- » Head-Up Display (HUD)

- » Electronic Parking Brake (EPB)
- » Auto hold
- » Hill Launch Assist (HLA)
- » Auto door lock
- » Air-conditioning (manual)
- » MZD connect system
 - 8.8-Inch display screen
 - Commander dial
 - Apple CarPlay™ & Android Auto™
 - USB connectivity ports 2 ports
 - Bluetooth® hands-free system
- 8 Speaker sound system

 » Multi-function steering wheel

- with controls
- » Tilt & telescopic adjustable steering wheel
- » Height adjustable seat Driver
- » Seat trim Black Cloth
- » 16" Alloy wheels (Silver metallic)

POWERTRAIN

- » 1.5 Litre in-line 4 cylinder 16 valve DOHC S-VT Petrol (SKYACTIV-G) with i-stop
- » 88kW @ 6,000rpm (max. power)
- » 153Nm @ 4,000rpm (max. torque)



MAZDA3 DYNAMIC FEATURES - ADDITIONAL TO ACTIVE

- » Cruise control
- » Auto dimming rear-view mirror
- Leather-wrapped steering wheel
- » Leather-wrapped: gear shift knob
- Rear centre seat armrest with cupholders
- » Parking sensors Rear

POWERTRAIN

- » 1.5 Litre in-line 4 cylinder 16 valve DOHC S-VT Petrol (SKYACTIV-G) with i-stop
- » 88kW @ 6,000rpm (max. power)
- » 153Nm @ 4,000rpm (max. torque)



THE IDEAL CLIMATE

Everyone can enjoy a comfortable cabin environment all year round with dual-zone climate control and rear vents*.



WHERE TO NEXT?

Relax and enjoy the drive with satellite navigation that's mapped out the journey for you.



ARTFUL DESIGN

Feel a higher level of quality with the beautifully detailed leather-wrapped gear shift and steering wheel.



MAZDA3 INDIVIDUAL FEATURES - ADDITIONAL TO DYNAMIC

- » Smart advanced keyless entry
- » Auto fold mirrors
- » Air-conditioning (dual-zone climate control)
- » Frameless auto dimming rear-view mirror
- » 7-Inch TFT LCD digital meter
- » Seat trim Black Leather (standard)
- » 10-Way power adjustable seat -Driver
- » Lumbar support power adjustable Driver seat
- » 12 Speaker BOSE® sound system with subwoofer
- » 18" Alloy wheels (Silver metallic)

POWERTRAIN

- » 1.5 Litre in-line 4 cylinder 16 valve DOHC S-VT Petrol (SKYACTIV-G) with i-stop
- » 88kW @ 6,000rpm (max. power)
- » 153Nm @ 4,000rpm (max. torque)



GO KEY FREE

Advanced keyless entry means when you're carrying the remote key, accessing the vehicle is seamless through built in door handle sensors.



BLIND SPOTTED

Be a more confident driver and steer clear of other motorists when changing lanes with the Blind Spot Monitoring (BSM) system*.



STAY FOCUSED

The Head-Up Display (HUD) projects key information onto your windshield, helping you stay focused on the journey ahead. You can also change lanes with ease using Blind Spot Monitoring (BSM) and regulate your speed with Cruise Control all linked to the Head-Up Display (HUD).



MAZDA3 ASTINA FEATURES - ADDITIONAL TO INDIVIDUAL

- Daytime Running Lamps (DRL)
- Rear Combination Lamps (RCL)
- Adaptive LED Headlamps (ALH)
- G-Vectoring Control Plus (GVC Plus) »
- » Blind Spot Monitoring (BSM)
- » Rear Cross Traffic Alert (RCTA)
- Parking sensors Rear
- Reverse camera
- Integrated navigation
- » Rear air vents

- » Auto paddle transmission switches
- » Sunroof power slide & tilt glass
- » 18" Alloy wheels (Silver metallic)

POWERTRAIN

- » 2.0 Litre in-line 4 cylinder 16 valve DOHC S-VT Petrol (SKYACTIV-G) with i-stop
- » 121kW @ 6,000rpm (max. power)
- » 213Nm @ 4,000rpm (max. torque)



PREMIUM SOUND

Enjoy powerful performance with amazing clarity through the Bose® amplifier and 12 speakers, placed strategically throughout the cabin.



Get the right fit for your drive with the 10-way power adjustable seat designed for your ultimate comfort.




UNINTERRUPTED STYLE

The modern and stylish Frameless auto dimming mirror keeps glare out of sight and ensures your drive is consistently uninterrupted.

REFINED TOUGHNESS

When beauty means richness of colour and complexity of texture, the interior of the Next-Generation Mazda3 range fulfils a refined toughness that will leave a great impression on the driver. A sure fit for a quality driving experience.



Black Leather#

POWERTRAIN




1.5 Litre SKYACTIV-G 88kW @ 6,000rpm (max. power) 153Nm @ 4,000rpm (max. torque) Active, Dynamic & Individual



2.0 Litre SKYACTIV-G 121kW @ 6,000rpm (max. power) 213Nm @ 4,000rpm (max. torque) Astina

^{*}Leather interior includes some Maztex material on selected high impact surfaces.



THE STRENGTH IS IN THE MOTION

Now fitted with 18-inch alloy wheels* finished with a metallic coating, the Next-Generation Mazda3 moves with graceful power all courtesy of the advanced SKYACTIV Technology.

The world-class technology developed exclusively for Mazda drivers pumps positive energy to the engine, transmission, body and chassis for a refined drive.

*18-inch alloy wheels are standard on Individual and Astina models.

CHOOSE FROM A SOPHISTICATED PALETTE



Soul Red Crystal



Machine Grey



Titanium Flash



Deep Crystal Blue



Snowflake White Pearl



Arctic White



Sonic Silver



Jet Black



Active & Dynamic 16" Alloy wheels (Silver metallic)



Individual 18" Alloy wheels (Silver metallic)



Astina 18" Alloy wheels (Silver metallic)

3-YEAR MAZDA UNLIMITED KILOMETRE WARRANTY

Every Mazda is designed and built to the highest standards of performance and reliability. To give you further reassurance on how much we believe in our vehicles, our Mazda vehicles are backed up by a 3-year Unlimited Kilometre Factory Warranty.

3-YEAR MAZDACARE UNLIMITED ROADSIDE ASSISTANCE

Mazda cares about offering you peace-of-mind motoring. That is why we offer a 3-year Unlimited Roadside Assistance Plan to keep you moving every minute of the year. It includes toll-free calls and services such as free towing rescue due to minor or major mishaps and emergency medical help.

3-YEAR MAZDACARE UNLIMITED KILOMETRE SERVICE PLAN

MazdaCare has designed a Service Plan to suit your needs. It covers scheduled services for 3 years, regardless of your mileage. The service plan operates alongside the Mazda Unlimited Kilometre Warranty.

Disclaimer: information and specs are based on the latest product information available at time of publication and might not meet RSA spec. Mazda Southern Africa (Pty) Ltd reserves the right to make changes without notice in product content and price at any time. For the latest details always contact your Mazda dealer. Copyright subsists in this material and permission to duplicate any part thereof should be sought from Mazda Southern Africa. Compilation date August 2019. ^{*}Terms and conditions apply. E&OE.

SPECIFICATIONS

Continue	MAZDA3 SEDAN	1.5 ACTIVE	1.5 DYNAMIC	1.5 DYNAMIC AUTO	1.5 INDIVIDUAL	1.5 INDIVIDUAL AUTO	2.0 ASTINA AUTO		
# 4 clinider 1 fo valve 0 clinic 1 fo valv	Powertrain								
Maximum nonque (Nim @ rpm)	Engine type	4 cylinder 16 valve DOHC S-VT Petrol (SKYACTIV-G)	2.0 Litre in-line 4 cylinder 16 valve DOHC S-VT Petrol (SKYACTIV-G) with i-stop						
Find the campach (June 1) 5,9	Maximum power (kW @ rpm)	88 @ 6000	88 @ 6000	88 @ 6000	88 @ 6000	88 @ 6000	121 @ 6000		
Table Table Capacity (1)	Maximum torque (Nm @ rpm)	153 @ 4000	153 @ 4000	153 @ 4000	153 @ 4000	153 @ 4000	213 @ 4000		
1.28	Fuel consumption combined (litres/100km)	5,9	5,9	5,9	5,9	5,9	6,2		
Turn slape N Serve Starker 74,5785,8 74,595,8	Fuel tank capacity (L)			5	1				
Test As inche	CO ₂ emissions (g/km)	138	138	134	138	134	144		
14,0	Emissions standard			Euro s	tage IV				
Engine capacity	Bore & stroke	74.5x85.8	74.5x85.8	74.5x85.8	74.5x85.8	74.5x85.8	83.5x91.2		
PND	Compression ratio	14,0	14,0	14,0	14,0	14,0	13,0		
Transmission G-Speed Manual G-Spee	Engine capacity	1 496	1 496	1 496	1 496	1 496	1 998		
Type	Drive	FWD	FWD	FWD	FWD	FWD	FWD		
Cear at a color 1	Transmission								
Gear Ratio: 2nd 3.583 3.583 3.529 3.553 3.553 3.529 3.553 3.553 3.553 3.553 3.553 3.553 3.553 3.553 3.553 3.553 3.553 3.553 3.553 3.553 3.553 3.553 3.553 3.	Туре	6-Speed Manual	6-Speed Manual	6-Speed Auto	6-Speed Manual	6-Speed Auto	6-Speed Auto		
1.904	Gear ratio: 1st	4.388	4.388	4.605	4.388	4.605	3.850		
1.290	Gear Ratio: 2nd	3.583	3.583	3.529	3.583	3.529	3.552		
1.028	Gear Ratio: 3rd	1.904	1.904	2.025	1.904	2.025	2.022		
Gear Ratio: referse	Gear Ratio: 4th	1.290	1.290	1.348	1.290	1.348	1.347		
Gear Ratio: reverse	Gear Ratio: 5th	1.028	1.028	1.000	1.028	1.000	1.000		
Chassis Suspension type: Front Macphenon strut	Gear Ratio: 6th	0.837	0.837	0.742	0.837	0.742	0.745		
Chassis Suspension type: Front Suspension type: Rear Torsion beam aske Suspension type: Rear Torsion beam aske Suspension type: Rear Ventilated disc Strake type: Rear Ventilated disc Suspension type: Rear Solid disc Diameter: Front 295 Diameter: Front 295 Diameter: Rear 265 Electronic power assist steering • Turning circle curb to curb Usage Ventilated Venti	Gear Ratio: reverse	0.680	0.680	0.594	0.680	0.594	0.599		
Suspension type: Front Suspension type: Rear Torsion beam axis	Gear Ratio: final drive	3.416	3.416	2.994	3.416	2.994	3.052		
Suppension type: Rear Strake type: Front Ventifiated disc Brake type: Front Suppension type: Front Suppensio	Chassis								
Suppension type: Rear Forsiton beam aske	Suspension type: Front			Macnhe	rson strut				
Brake type: Front Brake type: Rear Brake type: Solid disc Brake type: Solid disc Brake type: Solid type:									
Brake type: Rear Solid disc									
Diameter: Front 295									
Diameter: Rear 265									
Electronic power assist steering	Diameter: Rear								
Turning circle curb to curb S,3 Weights & Capacities Scross Vehicle Mass (GVM) (kg) 1812 1812 1870 1813 1870									
Weights & Capacities Gross Vehicle Mass (GVM) (kg)				5	,3				
Gross Vehicle Mass (GVM) (kg) 1812 1812 1810 1813 1870 1870 Towing mass (kg): braked 600 Towing mass (kg): unbraked 600 Luggage volume (L) - boot 444 Exterior Dimensions (mm) Length (mm) 4660 Width (mm) 1795 Height (mm) 1440 Wheelbase (mm) 2725 Front track (mm) 1570 Rear track (mm) 1580 Front overhang (mm) 915 Rear overhang 1020 Exterior Headlamps - auto on/off									
Towing mass (kg): braked 600 Luggage volume (L) - boot 444 Exterior Dimensions (mm) Length (mm) 4660 Width (mm) 1795 Height (mm) 1440 Wheelbase (mm) 2725 Front track (mm) 1570 Rear track (mm) 915 Rear overhang (mm) 915 Rear overhang (mm) 915 Exterior Headlamps - auto on/off 1	<i>3</i> 1	1 812	1 812	1 870	1 813	1.870	1.870		
Towing mass (kg): unbraked		1012	1012			1 070	1 070		
Lugage volume (L) - boot 4444 Exterior Dimensions (mm) 4 660 Width (mm) 1 795 Height (mm) 1440 Wheelbase (mm) 2 725 Front track (mm) 1 570 Rear track (mm) 1 580 Front overhang (mm) 915 Rear overhang 1 020 Exterior 1 020 Exterior 4 0 0 0 0 0 0 0 0 0 0 0 0 0 0 0 0 0 0 0	0 . 0.								
Length (mm)									
Length (mm) 4 660 Width (mm) 1 795 Height (mm) 1440 Wheelbase (mm) 2 725 Front track (mm) 1 570 Rear track (mm) 1 580 Front overhang (mm) 915 Rear overhang 1 020 Exterior Headlamps - auto on/off									
Width (mm) 1 795 Height (mm) 1 440 Wheelbase (mm) 2 725 Front track (mm) 1 570 Rear track (mm) 1 580 Front overhang (mm) 915 Rear overhang 1 020 Exterior Headlamps - auto on/off	` '								
Height (mm) Wheelbase (mm) 2 725 Front track (mm) 1 570 Rear track (mm) 1 580 Front overhang (mm) 915 Rear overhang Exterior Headlamps - auto on/off LED Headlamps Adaptive LED Headlamps (ALH) Headlamp levelling Daytime Running Lamps (DRL) Rear Combination Lamps (RCL) Sunroof - power slide & tilt glass Auto fold mirrors Auto fold mirrors Front rain-sensing wipers Interior Head-Up Display (HUD) Electronic Parking Brake (EPB)									
Wheelbase (mm) 2 725 Front track (mm) 1 570 Rear track (mm) 1 580 Front overhang (mm) 915 Rear overhang 1 020 Exterior Headlamps - auto on/off ■ ■ ■ ■ ■ ■ ■ ■ ■ ■ ■ ■ ■ ■ ■ ■ ■ ■ ■									
Front track (mm) 1 570 Rear track (mm) 1 580 Front overhang (mm) 915 Rear overhang 1 020 Exterior Headlamps - auto on/off									
Rear track (mm) 1 580 Front overhang (mm) 915 Rear overhang 1 020 Exterior Headlamps - auto on/off ■ ■ ■ ■ ■ ■ ■ ■ ■ ■ ■ ■ ■ ■ ■ ■ ■ ■ ■ ■ ■ ■ ■ ■ ■ ■ ■ ■ ■ ■ ■ ■ ■ ■ ■ ■ ■ ■ ■ ■ ■ ■ ■ ■ ■ ■ ■ ■ ■ ■ ■ ■ ■ ■ </td <td></td> <td></td> <td></td> <td></td> <td></td> <td></td> <td></td>									
Front overhang (mm) Rear overhang Exterior Headlamps - auto on /off LED Headlamps Adaptive LED Headlamps (ALH) Headlamp (NDL) Rear Combination Lamps (RCL) Sunroof - power slide & tilt glass Power fold mirrors Auto fold mirrors Front rain-sensing wipers Head-Up Display (HUD) Electronic Parking Brake (EPB)									
Rear overhang									
Exterior Headlamps - auto on/off LED Headlamps Adaptive LED Headlamps (ALH) Headlamp levelling Daytime Running Lamps (DRL) Rear Combination Lamps (RCL) Sunroof - power slide & tilt glass Power fold mirrors Auto fold mirrors Front rain-sensing wipers Head-Up Display (HUD) Electronic Parking Brake (EPB)									
Headlamps - auto on/off LED Headlamps Adaptive LED Headlamps (ALH)	•			1 (720				
LED Headlamps Adaptive LED Headlamps (ALH)									
Adaptive LED Headlamps (ALH) Headlamp levelling Daytime Running Lamps (DRL) Rear Combination Lamps (RCL) Sunroof - power slide & tilt glass		•	•	•	•	•	•		
Headlamp levelling Daytime Running Lamps (DRL) Rear Combination Lamps (RCL) Sunroof - power slide & tilt glass	·	•	•	•	•	•	•		
Daytime Running Lamps (DRL) - <td< td=""><td>·</td><td>-</td><td>-</td><td>-</td><td>-</td><td>-</td><td>•</td></td<>	·	-	-	-	-	-	•		
Rear Combination Lamps (RCL) Sunroof - power slide & tilt glass		•	•	•	•	•	•		
Sunroof - power slide & tilt glass		-	-	-	-	-	•		
Power fold mirrors Auto fold mirrors Front rain-sensing wipers Interior Head-Up Display (HUD) Electronic Parking Brake (EPB)	· · · · · · · · · · · · · · · · · · ·	-	-	-	-	-	•		
Auto fold mirrors Front rain-sensing wipers Interior Head-Up Display (HUD) Electronic Parking Brake (EPB)		-	-	-	-	-	•		
Front rain-sensing wipers Interior Head-Up Display (HUD) Electronic Parking Brake (EPB) • • • • • • • • • • • • • • • • • •		-	•	•	•	•	•		
Interior Head-Up Display (HUD) ●		-	•	•	•	•	•		
Head-Up Display (HUD) Electronic Parking Brake (EPB)	• .	•	•	•	•	•	•		
Electronic Parking Brake (EPB)	Interior								
	Head-Up Display (HUD)	•	•	•	•	•	•		
A. de la	Electronic Parking Brake (EPB)	•	•	•	•	•	•		
Auto noid	Auto hold	•	•	•	•	•	•		

*Fuel consumption figures are based on ADR 81/02 test results. They are useful in comparing the fuel consumption of different vehicles. They may not be the fuel consumption achieved in practice. This will depend on traffic and road conditions and how the vehicle is driven.

MAZDA3 SEDAN	1.5 ACTIVE	1.5 DYNAMIC	1.5 DYNAMIC AUTO	1.5 INDIVIDUAL	1.5 INDIVIDUAL AUTO	2.0 ASTINA AUTO
Air-conditioning	Manual	Manual	Manual	Dual-zone climate control	Dual-zone climate control	Dual-zone climate control
Rear air vents	-	-	-	-	-	•
Cruise control	-	•	•	•	•	•
7-Inch TFT LCD digital meter	_	-	-	•	•	•
Trip computer	•	•	•	•	•	•
Leather-wrapped: steering wheel	_	•	•	•	•	•
Leather-wrapped: gear shift knob	_	•	•	•	•	•
Multi-function steering wheel with controls	•	•	•	•	•	•
Filt & telescopic adjustable steering wheel	•	•		•	•	•
Auto paddle shift switches - Auto only	_	-		-	-	•
Overhead sunglass storage box	_		•		•	
Lumbar support - Driver seat				Power adjustable	Power adjustable	Power adjustable
		•	•	Tower adjustable	Tower adjustable	Tower adjustable
Height adjustable seat - Driver Seat trim: Black Cloth						-
Black Leather						
10-Way power adjustable seat - Driver						
	-		•		•	
Rear centre seat armrest with cupholders	•	•	_	•		
Seat - Rear fold down (60:40 Split fold)	•	•	•		•	
Smart-advanced keyless entry	-	-	-	•	•	•
Smart-keyless push-button engine start	•	•	•		•	•
Power windows - Front & Rear (One Touch)	•	•	•	•	•	•
nfotainment						
MZD Connect system	•	•	•	•	•	•
- 8.8-Inch display screen	•	•	•	•	•	•
- Commander dial	•	•	•	•	•	•
- Apple CarPlay™ & Android Auto™	•	•	•	•	•	•
- USB connectivity ports - 2 Ports	•	•	•	•	•	•
- Bluetooth® hands free system	•	•	•	•	•	•
Integrated navigation	0	0	0	0	0	•
8 Speaker sound system	•	•	•	-	-	-
12 Speaker BOSE® sound system with subwoofer	-	-	-	•	•	•
Safety & Security						
Airbags SRS: Driver, Passenger, Knee, Side & Curtain	•	•	•	•	•	•
Anti-lock Braking System (ABS)	•	•	•	•	•	•
Child restraint anchor points (ISOFIX)						
Dynamic Stability Control (DSC)				•	•	
Electronic Brake-force Distribution (EBD)				•		
Emergency Brake Assist (EBA)						
G-Vectoring Control Plus (GVC Plus)		_		_		
Blind Spot Monitoring (BSM)	_	-	-	-	-	•
Rear Cross Traffic Alert (RCTA)	_	-	-	-	-	
	•			•	-	•
Hill Launch Assist (HLA)			•			
Parking sensors - Rear	-	•	•	•	•	•
Reverse camera			•			
Seat-belt warning - Driver & Passenger Pretensioners, load-limiters & height		•				
adjustable shoulder anchorages	•	•	•	•	•	•
Auto door lock	•	•	•	•		•
Super lock system	•	•	•	•	•	•
Burglar alarm system	•	•	•	•	•	•
Engine immobiliser	•	•	•	•	•	•
High mount brake lamp	•	•	•	•	•	•

Wheels & Tyres

Alloy wheels	Silver metallic					
Tyre size	205/60 R16	205/60 R16	205/60 R16	215/45 R18	215/45 R18	215/45 R18
Tyre index	92V	92V	92V	89W	89W	89W
Wheel size	16x6-1/2J	16x6-1/2J	16x6-1/2J	18X7J	18X7J	18X7J
Spare tyre size - temporary (steel)	T125/70D16	T125/70D16	T125/70D16	T125/70D16	T125/70D16	T125/70D16

MazdaCare

Service plan	3 Year/Unlimited km					
Service intervals	15 000km					
Warranty	3 Year/Unlimited km					
Poadside assistance	3 Year / Inlimited km	3 Year / Unlimited km	3 Year / Unlimited km	3 Year / Inlimited km	3 Vear / Inlimited km	3 Year / Unlimited km

● = Standard O = Optional - = Not Available



MAZDA3 **SEDAN**



